CleanAir Solutions, Inc.

Tru-Clean Table Top Laminar Flow Work Stations

General Information

A self contained *SAM* Fan Filter Unit provides Class 100 HEPA filtered air in a vertical laminar flow pattern within the workspace.

Electrical

Standard voltage is 115 volts with other voltage options shown on a following page. An On/Off switch is installed in a 2"x 4" junction box mounted on the *SAM* unit. All 115 volt models are equipped with a 8 foot power cord and 3 - prong plug. Other voltages require electrical connection to the power source by a qualified electrician.

Final Filter

HEPA filters are 99.99% efficient @ 0.3 micron or larger with anodized aluminum frame. ULPA grade filters are 99.9995% efficient @ 0.12 micron, and are available as an option.

Prefilter

A pleated type, disposable prefilter rated at 30% ASHRAE efficiency is standard.

Speed Control

A solid state variable speed control is mounted on the SAM unit.

Grille

Table Top Laminar Flow Workstations with lights have an acrylic grille inserted in an anodized aluminum frame which is hinged to open. This permits access to the fluorescent light tubes and removal of the HEPA filter without removing the *SAM* unit from the frame. Workstations without lights have a painted white epoxy diamond pattern grille.

Construction

Tru-Clean Table Top Laminar Flow Workstation frames are white painted steel tubing with clear acrylic side and back panels and adjustable leg levelers. Workstations are designed to be placed on a table or other suitable work surface.

Lighting

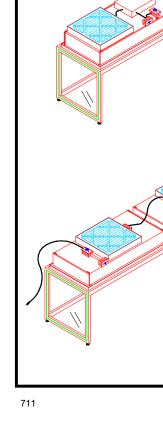
All models with lights are equipped with a 4-lamp light fixture, 120 volt, 60 hz with T8, 32W electronic ballast. The 6' vertical flow models are equipped with a 2-lamp fixture, 120V, 60 hz., T12 ballast and two (2) high output lamps. Fluorescent light tubes are not furnished with the units because of potential breakage during shipment.

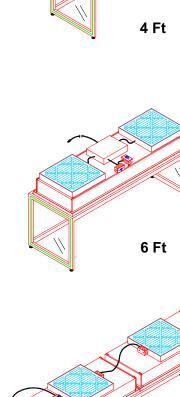
Shipping

Tru-Clean Workstations are fully assembled with the *SAM* unit packaged separately for safe shipping. The self contained *SAM* unit is easily installed in the frame on site with no special tools required.

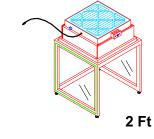
See a following page for options and ordering information.

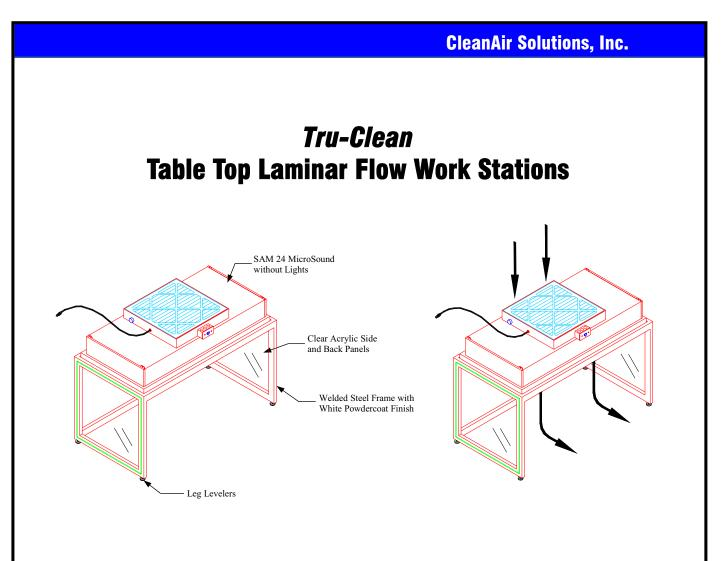
Tru-Clean is a brand name owned by Clean Rooms International





8 Ft





Models with Lights

Fluorescent light tubes not included

Model No.	Nominal	Overall Dim.	Opening Size	Wt.
13100	2 Ft.	26"L x 26"D x 47.25"H	24"L x 30"H	175 lbs
13101	4 Ft.	50"L x 26"D x 47.25"H	48"L x 30"H	250 lbs
13102	6 Ft.	74"L x 26"D x 47.25"H	72"L x 30"H	300 lbs
13103	8 Ft.	98"L x 26"D x 47.25"H	96"L x 30"H	325 lbs
		Models without Lights		
13110	2 Ft.	26"L x 26"D x 42.62"H	24"L x 30"H	150 lbs
13111	4 Ft.	50"L x 26"D x 42.62"H	48"L x 30"H	225 lbs
13112	6 Ft.	74"L x 26"D x 42.62"H	72"L x 30"H	275 lbs
13113	8 Ft.	98"L x 26"D x 42.62"H	96"L x 30"H	300 lbs
15115	011.	70 L X 20 D X 42.02 II	70 L X 30 11	500 105

OPTIONS:

• 208-230V, 50/60 hz motor

Custom sizes and designs

• 277V, 60 hz motor

• ULPA Filter 99.9995% eff @ 0.12 micron or larger

See a following page for options and ordering information.